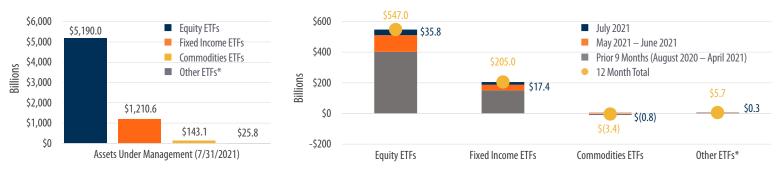
ETF DATA WATCH: ASSET FLOWS MONITOR

AUGUST 2021

Ryan O. Issakainen, CFA | Senior Vice President | ETF Strategist

Total Assets Under Management: US-Listed ETFs

ETF Net Asset Flows by Asset Class

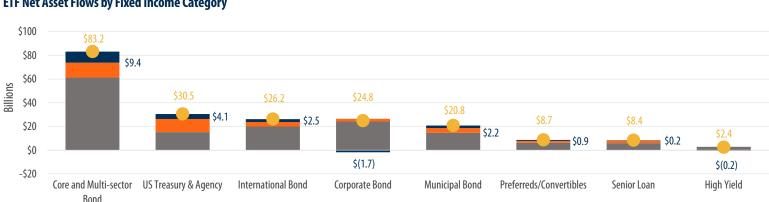


• Net inflows for US-listed ETFs totaled \$52.7 billion in July, bringing total ETF assets under management to \$6.57 trillion, another new all-time month-end high water mark.

• Equity ETFs had net inflows totaling \$35.8 billion in July, bringing trailing 12-months (TTM) net inflows to \$547.0 billion.

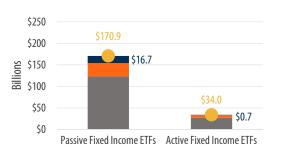
- Fixed income ETFs had net inflows totaling \$17.4 billion in July, bringing TTM net inflows to \$205.0 billion.
- Commodities ETFs had net outflows totaling \$0.8 billion in July, bringing TTM net outflows to \$3.4 billion. Precious metals ETFs (-\$0.6 billion in July; -\$8.6 billion TTM) and energy ETFs (-\$0.3 billion in July; -\$3.6 billion TTM) were the largest negative contributors in both periods, while broad commodities ETFs (+\$0.1 in July; +\$8.1 billion TTM) were the largest positive contributors.

| FIXED INCOME ETFs | July 2021 | May 2021 – June 2021 | Prior 9 Months (August 2020 – April 2021) | 12 Month Total |
|-------------------|-----------|----------------------|---|----------------|
|-------------------|-----------|----------------------|---|----------------|

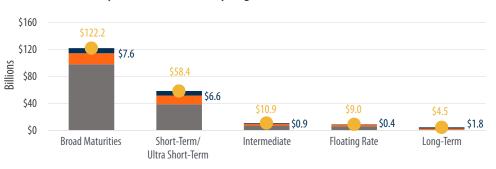


ETF Net Asset Flows by Fixed Income Category

Active vs. Passive Net Flows



ETF Net Asset Flows by Fixed Income Maturity Target



 Core & multi-sector bond (+\$9.4 billion), US Treasury & Agency (+\$4.1 billion), international bond (+\$2.5 billion), and municipal bond (+\$2.2 billion) were the strongest fixed income ETF categories in July, while corporate bond ETFs (-\$1.7 billion) had the largest net outflows.

• Fixed income ETFs with broad maturities (+\$7.6 billion) and short-term/ultra-short-term (+\$6.6 billion) maturity targets had the strongest net inflows in July.

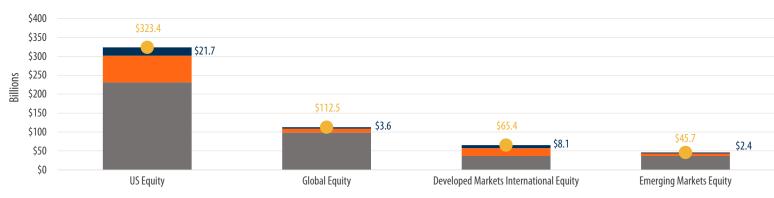
 Actively-managed fixed income ETFs had \$0.7 billion in net inflows in July, compared to \$16.7 billion for passively-managed fixed income ETFs. Assets in actively-managed fixed income ETFs rose to \$129.2 billion, accounting for 10.7% of all fixed income ETF assets (+\$1.21 trillion), as of 7/31/21.

Data Sources: FactSet and Morningstar. *"Other ETFs" includes asset allocation, alternatives, and currency ETFs.

First Trust

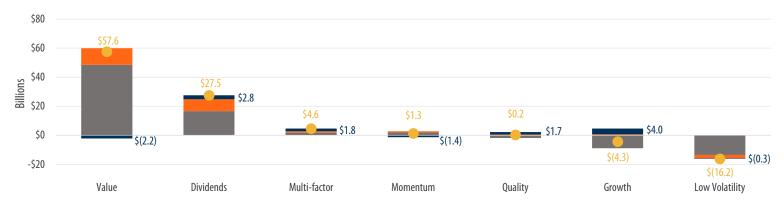
ETF DATA WATCH: ASSET FLOWS MONITOR AUGUST 2021 Ryan 0. Issakainen, CFA | Senior Vice President | ETF Strategist ETF Strategist EQUITY ETFs July 2021 May 2021 – June 2021 Prior 9 Months (August 2020 – April 2021) 12 Month Total

ETF Net Asset Flows by Region



Sector ETFs: Net Asset Flows





Equity Factor ETFs: Net Asset Flows

• Net inflows for equity ETFs totaled \$35.8 billion in July, with US equity (+\$21.7 billion), developed markets international equity (+\$8.1 billion), global equity (+\$3.6 billion), and emerging markets equity (+\$2.4 billion) all receiving net inflows.

• Net inflows for equity sector ETFs totaled \$1.3 billion in July, led by health care (+\$3.1 billion), information technology (+\$2.1 billion), theme (+\$1.5 billion), and consumer staples (+\$1.4 billion). On the other hand, financials (-\$2.6 billion) and materials (-\$1.6 billion) had the largest net outflows.

- Within the "theme" category, infrastructure ETFs had net inflows totaling \$0.5 billion in July, bringing TTM net inflows to \$5.2 billion. Green energy ETFs had net outflows totaling \$0.1 billion in July, bringing TTM net inflows to \$1.8 billion.
- Net inflows for factor-based equity ETFs totaled \$6.3 billion in July, bringing TTM net inflows to \$70.7 billion. Growth (+\$4.0 billion), dividends (+\$2.8 billion), multi-factor (+\$1.8 billion), and quality (+\$1.7 billion) had the strongest net inflows in July, while value (-\$2.2 billion) and momentum (-\$1.4 billion) had the largest net outflows.

Data Sources: FactSet and Morningstar

The information presented is not intended to constitute an investment recommendation for, or advice to, any specific person. By providing this information, First Trust is not undertaking to give advice in any fiduciary capacity within the meaning of ERISA, the Internal Revenue Code or any other regulatory framework. Financial professionals are responsible for evaluating investment risks independently and for exercising independent judgment in determining whether investments are appropriate for their clients.

