HIGH FREQUENCY DATA TRACKER





WEEKLY HIGH	FREQUENCY	DATA
-------------	-----------	------

Indicator	Date (2023)	Level	2019 Level	% Change 2019	% Change MOM	% Change WOW
Initial Jobless Claims	May 5	264,000	214,000	23.4%	10.0%	9.1%
Continuing Jobless Claims	April 28	1,813,000	1,634,000	11.0%	0.5%	0.7%
ASA Staffing Index ¹	May 1	98.5	93.9	4.9%	0.5%	0.5%
Weekly Retail Sales ²	May 6	1.3%	5.9%	N/A	N/A	N/A
Box Office Receipts	May 5 - 11	\$198,065,047	\$219,497,995	-9.8%	-30.5%	53.8%
Rail Car Traffic (cars)	May 5	471,859	535,102	-11.8%	4.5%	-2.1%
Steel Production (net tons)	May 8	1,712	1,915	-10.6%	2.2%	-0.2%
Hotel Occupancy	4/30/23 - 5/6/23	65.2%	68.9%	-5.4%	6.4%	-2.1%
TSA Checkpoint Data ³	May 11	2,358,782	2,350,372	0.4%	1.7%	3.0%
Supply of Motor Gasoline in the US (Mbbl/d)	May 5	9,303	9,871	-5.8%	4.1%	7.9%
Global Commercial Flights ³	May 11	121,206	114,083	6.2%	6.4%	-0.1%

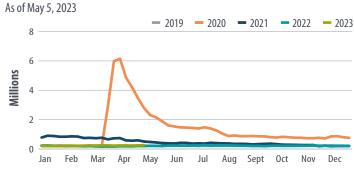
Indicates level is at a new post-pandemic best

Source: First Trust Advisors, Bloomberg, Department of Labor, Redbook Research, Box Office Mojo, Association of American Railroads, American Iron and Steel Institute, Hotel News Now, Transportation Security Administration, Energy Information Administration, American Staffing Association, Flight Radar 24

2019 Level and % Change 2019 are from the same week in 2019, unless otherwise noted. MOM = Month-over-Month; WOW = Week-over-Week.

All data is for the U.S. except for commercial flights.

INITIAL JOBLESS CLAIMS



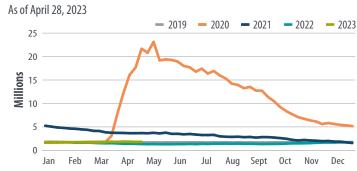
Sources: Bloomberg, Department of Labor, First Trust Advisors

ASA STAFFING INDEX



Sources: American Staffing Association, First Trust Advisors

CONTINUING JOBLESS CLAIMS



Sources: Bloomberg, Department of Labor, First Trust Advisors

WEEKLY RETAIL SALES



Sources: Bloomberg, Redbook Research, First Trust Advisors

¹ The baseline value for the ASA Staffing Index was set at 100 in June 2006.

² Data for level and 2019 level are both Year-over-Year (YOY)% changes.

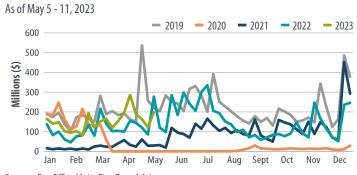
³ Data is provided daily instead of weekly; the 7-day moving average is shown.

HIGH FREQUENCY DATA TRACKER

First Trust Economics

□First Trust

BOX OFFICE RECEIPTS



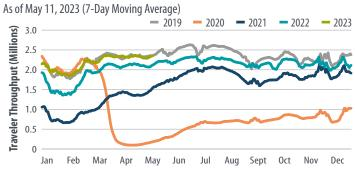
Sources: Box Office Mojo, First Trust Advisors

STEEL PRODUCTION (NET TONS)



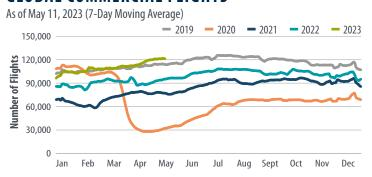
Sources: Bloomberg, American Iron and Steel Institute, First Trust Advisors

TSA CHECKPOINT DATA



Sources: Transportation Security Administration, First Trust Advisors

GLOBAL COMMERCIAL FLIGHTS



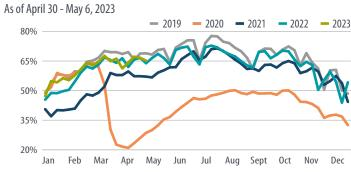
Sources: Flight Radar 24, First Trust Advisors

RAIL CAR TRAFFIC (CARS)



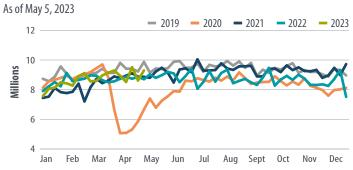
Sources: Bloomberg, Association of American Railroads, First Trust Advisors

HOTEL OCCUPANCY



Sources: Hotel News Now, First Trust Advisors

SUPPLY OF MOTOR GASOLINE IN THE U.S. (MBBL/D)



Sources: Bloomberg, First Trust Advisors