HIGH FREQUENCY DATA TRACKER

First Trust Economics

[First Trust

WEEKLY HIGH FREQUENCY DATA

Indicator	Date (2023)	Level	2019 Level	% Change 2019	% Change MOM	% Change WOW
Initial Jobless Claims	October 27	217,000	230,000	-5.7%	3.8%	2.4%
Continuing Jobless Claims	October 20	1,818,000	1,684,000	8.0%	9.3%	2.0%
ASA Staffing Index ¹	October 23	100.8	96.8	4.2%	-1.4%	0.9%
Weekly Retail Sales ²	October 28	5.3%	4.5%	N/A	N/A	N/A
Box Office Receipts	10/27/23 - 11/2/23	\$147,772,085	\$157,058,718	-5.9%	30.2%	39.6%
Rail Car Traffic (cars)	October 27	499,389	513,148	-2.7%	-0.2%	-1.3%
Steel Production (net tons)	October 30	1,707	1,866	-8.5%	-0.9%	0.2%
Hotel Occupancy	October 22-28	66.0%	70.5%	-6.4%	-1.0%	-4.3%
TSA Checkpoint Data ³	November 2	2,233,032	2,149,207	3.9%	-6.2%	-9.1%
Supply of Motor Gasoline in the US (Mbbl/d)	October 27	8,697	9,784	-11.1%	8.5%	-1.9%
Global Commercial Flights ³	November 2	121,103	113,062	7.1%	-5.6%	-3.0%

Indicates level is at a new post-pandemic best

Source: First Trust Advisors, Bloomberg, Department of Labor, Redbook Research, Box Office Mojo, Association of American Railroads, American Iron and Steel Institute, Hotel News Now, Transportation Security Administration, Energy Information Administration, American Staffing Association, Flight Radar 24

2019 Level and % Change 2019 are from the same week in 2019, unless otherwise noted. MOM = Month-over-Month; WOW = Week-over-Week.

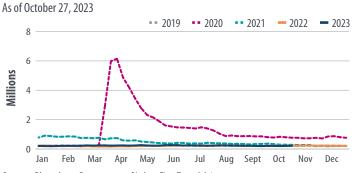
All data is for the U.S. except for commercial flights.

¹ The baseline value for the ASA Staffing Index was set at 100 in June 2006.

² Data for level and 2019 level are both Year-over-Year (YOY)% changes.

³ Data is provided daily instead of weekly; the 7-day moving average is shown.

INITIAL JOBLESS CLAIMS



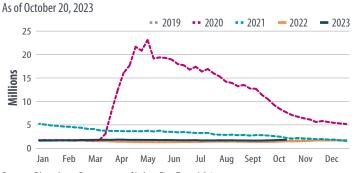
Sources: Bloomberg, Department of Labor, First Trust Advisors

ASA STAFFING INDEX





CONTINUING JOBLESS CLAIMS



Sources: Bloomberg, Department of Labor, First Trust Advisors

WEEKLY RETAIL SALES



HIGH FREQUENCY DATA TRACKER

Aug Sept

Oct Nov Dec



First Trust Economics

BOX OFFICE RECEIPTS



Sources: Box Office Mojo, First Trust Advisors

STEEL PRODUCTION (NET TONS)

Apr May Jun Jul

As of October 30, 2023

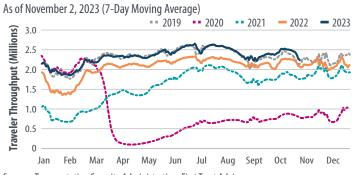
0

Jan Feb Mar



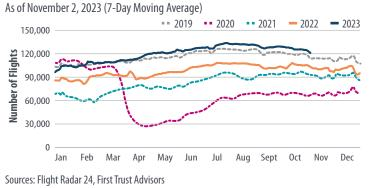
Jan Feb Mar Apr May Jun Jul Aug Sept Oct Nov De Sources: Bloomberg, American Iron and Steel Institute, First Trust Advisors

TSA CHECKPOINT DATA



Sources: Transportation Security Administration, First Trust Advisors

GLOBAL COMMERCIAL FLIGHTS



RAIL CAR TRAFFIC (CARS)



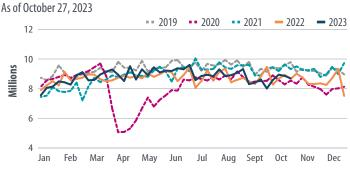
Sources: Bloomberg, Association of American Railroads, First Trust Advisors

HOTEL OCCUPANCY



Sources: Hotel News Now, First Trust Advisors

SUPPLY OF MOTOR GASOLINE IN THE U.S. (MBBL/D)



Sources: Bloomberg, First Trust Advisors